Flanged Inlets

Nylon casing, back wired.

multiple drive screws.

multiple drive screws.

Weatherproof, gray, with lift cover and multiple

Weatherproof, black, with lift cover and boot,

miniature style, for molded on connectors only,


Stainless steel flange, phenolic body,

Description

drive screws.

## Straight Blade Devices 15 and 20 Ampere, 125 Volts


2 Pole, 3 Wire Grounding



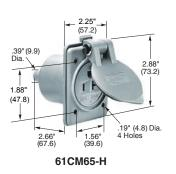








5256-H



Dimensions in Inches (mm)

B-I-A Vertriebs GmbH / Germany
Email: info@biaonline.com



15A NEMA 5-UL CSA 0.5 HP 20A 125V NEMA 5-20R UL CSA 1 HP **Flanged Receptacles** Description Catalog Number 5379C-H Nylon casing, back wired. 5279C-H Stainless steel flange, phenolic body, 5279-H covered terminals, multiple drive screws. 5256-H 61CM65-H\*\*

Stainless steel flange, brown phenolic (mounting screws packed separately). Weatherproof, gray nylon, with lift cover and boot, \_ multiple drive screws.

Note: \*\*Not CSA Certified.

connector bodies listed in this catalog or molded connectors having a "rejection obstruction" as required by Underwriters Laboratories Inc. standard #817 cord sets and power supply cords" effective 7/1/81.

Note: \*Specially designed to accept "molded-on" connector bodies. Catalog number 5240-H will not accept re-wireable size



Catalog Number

61CM64BK-H

00

[] w

5278C-H

5240-H\*

61CM64-H



5378C-H

\_

\_

DQ

ŀ

(YL) (SP